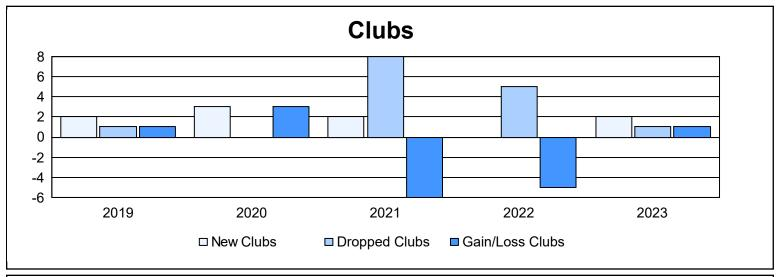
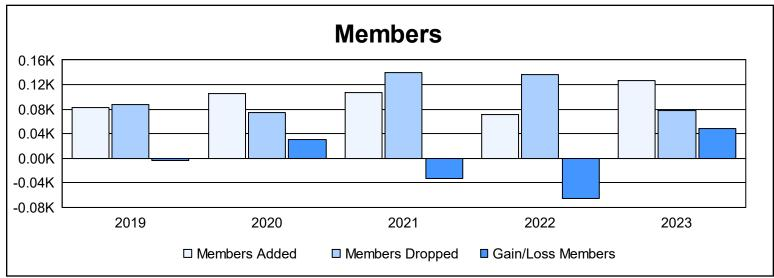
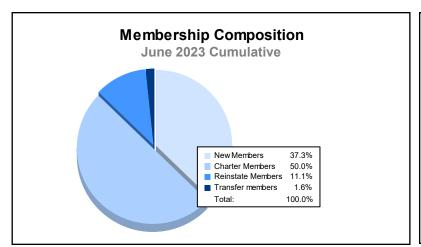
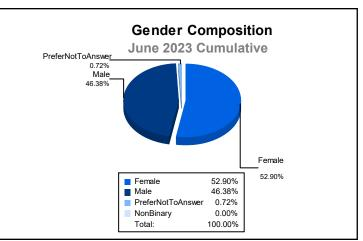
District 415 As of June 2023 Cumulative

Year	New Clubs	Dropped Clubs	Gain/ Loss Clubs	New Members	Charter Members	Reinstate Members	Transfer Members	Total Member Added	Total Members Dropped	Gain/ Loss Members
2018-2019	2	1	1	29	51	1	2	83	87	-4
2019-2020	3	0	3	31	69	2	3	105	75	30
2020-2021	2	8	-6	24	69	10	4	107	140	-33
2021-2022	0	5	-5	41	13	11	6	71	136	-65
2022-2023	2	1	1	47	63	14	2	126	78	48
Average	2	3	-1	34	53	8	3	98	103	-5









MBR0065 Page 2 of 2 1/12/2024 9:44:19AM